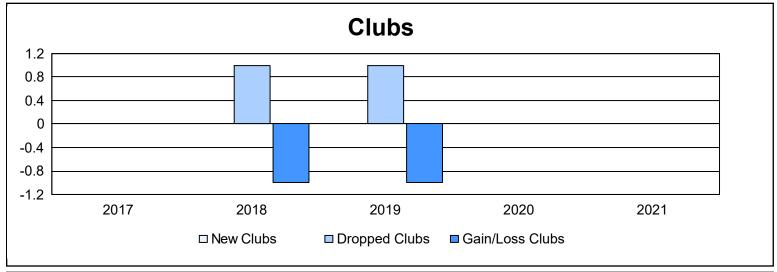
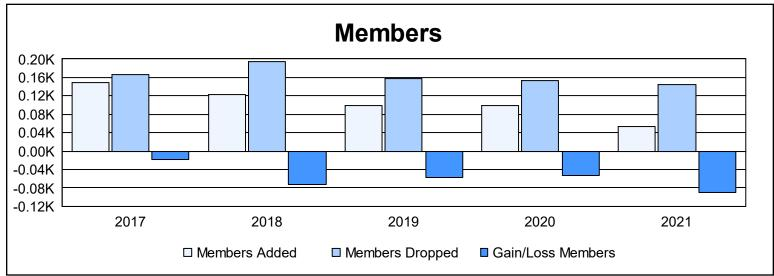
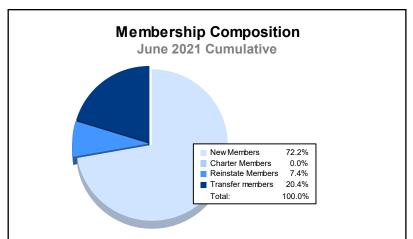
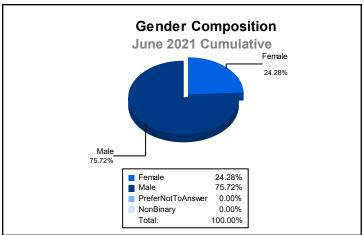
District 3 NW As of June 2021 Cumulative

Year	New Clubs	Dropped Clubs	Gain/ Loss Clubs	New Members	Charter Members	Reinstate Members	Transfer Members	Total Member Added	Total Members Dropped	Gain/ Loss Members
2016-2017	0	0	0	137	1	4	6	148	167	-19
2017-2018	0	1	-1	101	0	11	11	123	195	-72
2018-2019	0	1	-1	95	0	3	2	100	157	-57
2019-2020	0	0	0	87	0	9	3	99	153	-54
2020-2021	0	0	0	39	0	4	11	54	145	-91
Average	0	0	0	92	0	6	7	105	163	-59









MBR0065 Page 2 of 2 5/10/2022 2:55:54AM